





SUNDAY LEAVE PASS 2022

The jackpot for making an ace builds up each month, as we withhold \$1 from the entry fees of each monthly participant and then use that money to make up the prize pool. Since February 2021, we have had over 341 competitors take to the fairways and since no one has managed to hole out yet, we have \$341 in the kitty.

Prize Pool goes up \$1.00 per player each month.







Company of the Compan	
FINE SYSTEM	
Not driving ladies tees	\$5-00
Having an air swing	\$2-00
Having 4x putts	\$2-00
Throwing a club	\$2-00
Hitting across 2x fairways \$2-00)
Shank	\$2-00
Double Hit	\$2-00
Putting ball on, back off the green	\$2-00
Three Putt Monkey (18th Hole)	\$2-00
Any other act performed on the course which	is deemed to be
deserving of a fine can be put to the group for	a vote after the
game. \$2-00	
Maximum pay out is $$10-00$.	

Did you ever consider that even if you played every round for the year and paid the maximum fine (\$10) each time you played you would only be contributing only \$150 for the year. That donation gets you four or five BBQ's during the year, drinks at social events and unlimited alcohol for 5 hours at the pub on the Saturday night of the golf trip.

This is a call out and a reminder to all of those guys with short arms and deep pockets that you need to contribute a bit of loose change to the fine jar to help to keep the club operational.

CONFIRM YOUR STATUS FOR NEXT MONTH

NEXT MONTHS ROUND IS AT SPRING PARK GOLF COURSE ON SUNDAY 15th MAY Cost of the round will be \$27.50. Includes BBQ

Please confirm your status for Spring Park ASAP.

To notify us of your status click on one of the following links \underline{YES} **Or** \underline{NO} **or email direct to studaydream@gmail.com**



Please Note: We have booked the golf trip and we will be going to Shepparton Golf course this year.

The date of the golf trip will be Friday 9th December to Sunday 11th December 2022. The Cost is approximately \$350.00. We have booked for 36 players so please book it into your calendar and let me know if you are a definite attendee ASAP.

YES, I want to take part in the golf trip this year

Please Note: We will be calling for deposits by February/March but the sooner we get expression of interest the better. Golf Trip bookings are on a first in first served basis. We cannot create extra beds so if you want to go this year then make sure you book your seat at the bar reserve your spot as early as possible.

YES, I want to take part in the golf trip this year

Please be aware that we will not hold spots for long serving players, the only way to guarantee a spot is to reply to correspondence requests and pay a \$50 deposit by March.

Before you all send an email to say your handicap was wrong this month, I remind you that every month the handicaps are adjusted according to the slope handicap system. The harder the course, the higher your handicap in relation to your handicap index, also the lower your handicap will be when playing a course which is classified as easy, such is the course for Dorset. The changes to every player's handicaps are consistent based on the guidelines set out in the Golf Australia slope handicapping system.

So please don't send a message to say your handicap was wrong.

The Components of the World Handicap System (WHS)

What are the changes for Australia?



Transfer of 0.93 Multiplier (which creates a small change to the formulas for the GA Handicap and Daily Handicap)

- . The 0.93 Multiplier will be transferred out of the GA Handicap calculation and into the Daily Handicap calculation.
- . As a result, a GA Handicap will be calculated simply by averaging the best 8 of a player's most recent 20 results.
- · Note: Our statisticians confirm this change will have no overall impact on the handicaps players actually play off (ie Daily Handicaps). This is because the slight increase it will cause to GA Handicaps (by being removed from that formula), will be exactly the same as the decrease it will cause to Daily Handicaps (by being transferred into this formula). As a result there will be no overall impact. [See below for the full new Daily Handicap formula.)

Adjustment to Daily Handicap formula when Scratch Rating is different to Par

- . Why the change? Have you ever heard someone ask: "So, if I have 36" points, will that mean I've played to my handicap?" To which the answer is: "well, it kind of depends on whether there's a difference between the Scratch Rating and the par....."? Well we've heard plenty of feedback that this is confusing..... And the simple change happening under the WHS means 36 Stableford points will become the universal measure of whether a player has played to their handicap. Regardless of the course
- . What is another key benefit? Comparing results in multi-tee and mixed-gender competitions will be made simple - we've also heard the feedback on this and we know the current complexities are a barrier for many clubs. The change will help to drive game participation and engagement initiatives. It will also make it easier for clubs to manage their legal risk around compliance with the 1984 Federal sex discrimination law (see the Australian Human Rights Commission publication titled 'Guidelines for the promotion of equal opportunity for women and girls in golf' - www.golf.org.au/equality-guidelines).

- . Do you need to remember how all of this is done? Not Because it will all be done for you by the computers and the Daily Handicap Look-up Charts.
- New daily handicap formula = (GA Handicap x (Slope Rating ÷ 113) + (Scratch Rating minus Par)) x 0.93.

Example A player's GA Handicap is 15.2; Slope 124; Scratch Rating 72; Par 70.

they have played to their handicap

14 Daily rating system - PCC

- . The WHS will feature a statistical daily rating system. It will be called PCC (Playing Conditions Calculation).
- . The WHS daily rating formulas and regulations have been in full effect in Australia since May 2019.
- . When the WHS comes into effect, the PCC will be displayed on your handicap record as an adjustment value (eg '+2' or '-1') rather than a value such as '68' or '72' as happens pre-WHS under the Australian DSR system.
- PCCs are permitted to range anywhere between -1 (le easier conditions) and +3 (harder conditions).



Maximum handicaps

. The maximum GA Handicap under the WHS is 54.0 for both

What is new for Australia?



Soft Cap of 3 strokes (to operate in conjunction with the Hard Cap - see Part A)

 A GA Handicap will continue to increase at the current rate of 100% of the '8 of 20 scores' calculation UNTIL it reaches 3 strokes above its best point from the previous 12 months. Once in this new Soft Cap zone, a player's GA Handicap will only be allowed to increase by 50% of the calculated amount.

A player's '8 of 20 scores' calculation is 17.2, but their best GA Handicap from the previous 12 months is 11.2, which is 6 strokes less.

Their GA Handicap calculation becomes 11.2 + 3 + (50% of 3) to equal 15.7.

- · Statistical modelling indicates that the Soft Cap will impact up to 20% of the total number of handicap calculations performed by GOLF Link each year. The introduction of the Soft Cap will reduce the percentage of players impacted by the Hard Cap from 5% down to less than 1.5%.
- · GA has been aware for some time that our pre-WHS handicap system produces a competitive advantage to the inconsistent player over the consistent player and we have been looking for a way to soften this outcome. The Soft Cap will improve this situation and will improve the equity of Australian handicapping.

Bonus reduction for exceptional net score

- GOLF Link will apply an automatic additional reduction to a player's GA Handicap if they have an 'exceptional score'.
- . If the player's score is 7.0-9.9 strokes better than what their GA Handicap was at the time the round was played then GOLF Link will apply an automatic additional reduction of 1.0 strokes to their GA Handicap. If the player's score is at least 10.0 strokes better than what their GA Handicap was at the time the round was played, then GOLF Link will apply an automatic additional reduction of 2.0 strokes to their
- . To establish whether a score is exceptional, GOLF Link will compare the player's GA Handicap at the time the round was played with the number in the 'Sloped Played To' column for that round. (The 'Sloped Played To' column is one of the columns that is displayed in a player's handicap record on www.golf.org.au.)


Dorset Golf Course Results

The weatherperson delivered Sunday Leave Pass Social Club yet another spectacular day for golf. We have been lucky with the weather this year and for the last 4 or 5 years to tell the truth. Despite the blue skies and sunshine, the field size for Dorset was down significantly on previous years. A small field as a positive, as it means there are fewer people to beat.

The competitive juices started flowing very early on Sunday. In fact, my only achievement was beating Tom Kellythorn to the golf course and therefore finding a carpark. Driving down Mt Dandenong Road, a white Volkswagon zipped passed me at the lights and took off with haste. The fact that the driver was wearing his Blue Sunday Leave Pass shirt with dark aviator Sunglasses caught my attention. I knew that parking is always a challenge at Dorset, and with a 10am hit off it was going to be even more limited than normal, so there was no way I was going to run the risk of letting the Pommie get the first look at the carpark and possibly steal the last space. Over the next 2km I ran two red lights, flashed past a speed camera and managed to overtake the unsuspecting English boatperson just before the turn off into Trawalla Road. As it happens, it was the best decision I made for the day. While I was able to drive straight into a parking space at the bottom section at the Dorset Golf Course driveway, Tom ran 2x laps of the carpark before driving back out of the golf course and parking his car in the side street while I was unloading the Honda.

Dorset has always been a course that has delivered extraordinarily low scores, however it seems the new handicap adjustments are working and justified because the winner of this months round, carded a score of 69 instead of 62 or lower which was often the case at Dorset in the past.

It should be said that there were many golfers who looked like they were going to tear the course apart, however on most occasions the round came unstuck by a silly shot, which usually resulted in a blowout hole which ultimately cost that player a chance at victory. Brent Douglas coasted around the front 9, he shot 39 up to the halfway mark, however for some reason he lost the plot after the turn and played 11 shots worse heading back in towards the club house.



Jamie Brunton and the Supercoach played on Friday as a catch up round. They sent us a photo to confirm their attendance and interestingly, we noticed an anomaly in the background of their selfie.

If you look in the background of the photo, the guy on the putting green was wearing a Sunday Leave Pass shirt and there is only one golfer in the entire world who has a putting stance like that bloke.

Evidently Clarkey had snuck out for a practice round before Sunday's game, but unfortunately for him, he got caught out by Jamie and the Supercoach.

Andrew ended up deciding to pull out of the round on Sunday for fear of being called a leather wedge, although he used family commitments as an excuse for not being able to play. Clarkey should have gone out and played his round with the boys as they had perfect playing conditions.

Both Jamie and Mark were in a comfortable position when they stopped in at the proshop to buy a pie and drinks before hitting the 10th tee. Fil also parred the 10th hole and then had the audacity to send a message to his Sunday Leave pass peers about how good he was playing. That was where it all started to go wrong!!

With 6 pars and 5 bogies he was on a tear, until suddenly his round became unravelled on the 11th hole. Over two holes (the 11th & 12th) Fil racked up more strokes than he had made while playing the previous 5 holes. Fil amassed 19 shots in the next two. He had an 8 on the Par 3, eleventh hole and then he cracked the 5#!7s on the twelfth hole

which only saw his game go totally to crap. Fil was just short of the bunker on the Par 3 eleventh hole but butchered his next 6 shots and putted in for a quintuple bogey.

The difference between the great golfers and those who fall short of that distinction is often the ability to forget and move on from a bad shot or a terrible break immediately after it occurs. Clearly the supercoach does not fit this mould, because after his blowout on the par 3 hole he absolutely cracked it. Based on the theory of \$2 for throwing a club, Fil racked up \$28 worth of fines because he threw every single club in his bag. And things got worse from there.

Of all the holes that you need to hit the ball passed the ladies tees at Dorset, the 12th hole is the most important one. With a head full of steam, Fil teed up his ball and swung at it as hard and angry as the three times crowned Angry man can swing. Unfortunately, the energy did not convert to velocity. He nudged his ball off the tee and it trickled 3 meters and fell gently into the lake in front of the tee. 10 minutes later Fil 3-putted the 12th green for a Newell plus 1 (score of 10 or more (11). He had had 19 shots in 2 holes and the 3-putt was the final straw that broke the camels back, according to Jamie, Fil went berserk in an intensive explosion of anger and destruction. He smashed his putter into the flag and hole over and over again. By the time we arrived at the 12th green it had more dints in it than a piece of swiss cheese and the hole had literally doubled in size.





Jamie was a little more controlled and less destructive when he blew his round on the 16th hole. Even whilst, having 4x three-putts during the round, Jamie was on the home straight and despite having to maintain his composure amongst the "2022 Angry man's" antics, he was still looking good for a finish at the pointy end of the leaderboard. As Jamie stood on the tee of hole 16, he was only 3 holes away from breaking 90 for the first time in his Sunday Leave Pass career. In front of him was a 50-meter carry to clear the grassy water hazard and keep the golf ball in play. It took 3 hits and 5 shots to achieve this feat, so by the time Jamie finished the 355-meter journey down the fairway he had notched up his first Newell for the season and wiped his chances of shooting sub 90. It was a devastating outcome especially since Jamie finished the 18 holes with a score of 95 and his previous career best round (91) was achieved at Dorset in 2008 and he could have easily beaten it, if only he had got his first drive away.

For the second month in a row, Stu Coops ditched his chances of a high top 10 finish by choking on the last couple of holes. Stu made a quadruple bogie on the par 3 seventeenth hole and then secured the three putt monkey vest and completed his choke, by three putting the 18th green for double bogie.

Rick Turcinovic and Jaxon Fitzpatrick never got their rounds going at all. After a run of good form over the past few rounds, the "ic" brothers were competing for their chance to wear the pink vest. Rick signed off for a score of 119 and thought he was a sure thing for last place, that was until Jaxon dragged himself back into the car park looking a tired and dejected mess. Jaxon posted his career worst score, he was responsible for 50% of the fields total number of Newell's and with a score of 124, Nett 101, he was clearly the beer wench for the April round.

Rick was the only player other than the three Newell's made by Jaxon, to submit a score of 10 or more on Sunday, the other two Newell's were achieved by Jamie and the Supercoach during their make-up round on Friday.

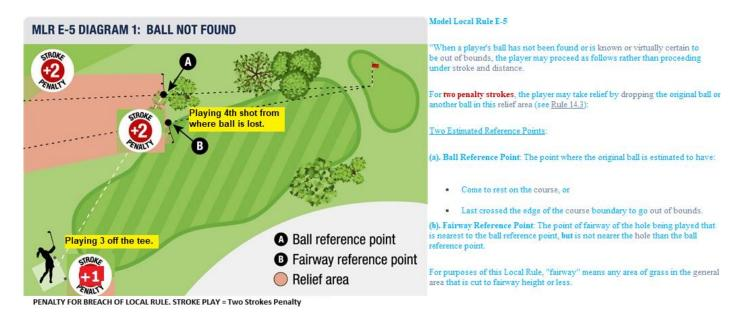
"A Newell," is a golfing term defined as "A score of 10 or more shots on a single hole."

This month there was 4 new names to add to the "Newell wall of shame." Jaxon had the trifecta and was credited for having the most Newell's for the round. Mark Sfiligoj had the biggest Newell with his score of 11 (Newell plus one) on the 12th hole. Rick reached double figures on the 7th hole, although he and Anthony Emmerson, and Steve Powne also all came within one shot of making a Newell while hacking their way along the 1st hole for the day.

NEWELL'S		
	Rick Turcinovic	7th Hole Par 4 (10)
	Jaxon Fitzpatrick	8th Hole Par 3 (10)
	Mark Sfiligoj	12th Hole Par 4 (11)
7 8 10+Newell	Jamie Brunton	16th Hole Par 4 (10)
9	Jaxon Fitzpatrick	12th Hole Par 4 (10)
	Jaxon Fitzpatrick	13th Hole Par 5 (10)

If you want to check out who else has made a Newell, then you can click on the link to go to the honour board on the website $Newell's - Sunday\ Leave\ Pass$

We mentioned the penalty rules last month however it is worth repeating it again just to make sure everyone is following the same playbook when it comes to penalties.



The only variation on the stroke event to normal club competition is that in the event when a ball is deemed lost, rather than walk back to the tee to play another shot or be disqualified by DNF, the player can take a penalty of stroke plus distance and drop the ball in the area where the ball was last seen or at the location where it was thought to be lost. (For example after a lost tee shot the player will drop a ball where the ball was deemed lost and they will be hitting their 4th shot from there.)

This rule often leads to a great deal of confusion within the Sunday Leave Pass Social club, so it might be an opportune time to clarify our expected format for when you lose your ball or hit it out of bounds but don't have the energy to walk all of the way back to the tee or back to where you played your shot from. As a

matter of consistency we will refer back to the policy we created to combat this regular situation. The R&A rules of golf relating to a lost ball is Rule 27-1 "stroke plus distance penalty for a lost ball." Meaning you should count the stroke you played, add a one shot penalty and play your next shot from the same spot you hit from.

In 2019 the rules commity created the option to drop where the ball was last known to enter or where you think it should be, inorder to save time and allow you to play your next shot from where the ball went out of bounds or where you think the ball was lost. However in doing this, you need to actually add two (2) penalty strokes to your score not just one. The reason it is a two shot penalty is because you are counting the distance that you have gained by moving forward, as an extra shot.

There is a significant difference between taking a one shot penalty and taking the required stroke plus distance penalty.

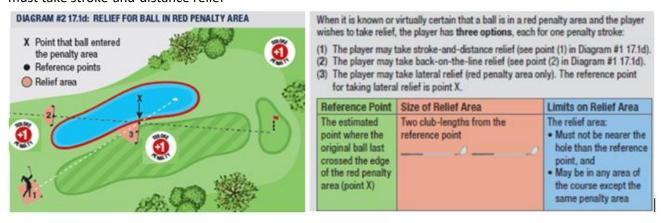
The only variation on the stroke event to normal club competition is that in the event when a ball is deemed lost, rather than walk back to the tee to play another shot or be disqualified by DNF, the player can take a penalty of stroke plus distance and drop the ball in the area where the ball was last seen or at the location where it was thought to be lost. (For example, after a lost tee shot the player will drop a ball and they will be hitting their 4th shot from there.)

If you are in doubt whether the ball will be inbounds or if it is likely to be found, then it is usually best practice to play a provisional ball from the same spot you last played a shot from, before going forward to search for your ball. You can play your provisional ball as many times as is necessary to get it to where the first ball is thought to be located, the score on the provisional ball only comes in to play once it is confirmed that the first ball is definitely lost.

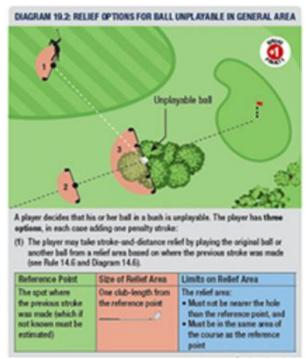
If the ball is known to have entered a hazard marked by red or yellow stakes, then a player can drop the ball at the point of entry where the ball crossed the hazard and a new ball can be dropped with a penalty of just one stroke.

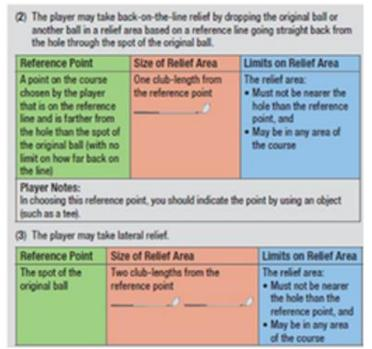
Some important things you might need to know about a penalty area (hazard):

- You may stand in a penalty area to play a ball that is outside the penalty area, including after taking relief from the penalty area.
- Your ball is in a penalty area when any part of it lies on or touches the ground or anything else inside the edge of the penalty area, or is above the edge or any other part of the penalty area.
- You may either play the ball as it lies without penalty (and there are no special Rules limiting how a ball may be played from a penalty area) or play from outside the penalty area after taking penalty relief.
- If your ball has not been found and it is known or virtually certain that it came to rest in a penalty area you may take penalty relief under this Rule.
- But if it is not known or virtually certain that your ball came to rest in a penalty area and the ball is lost, you must take stroke-and-distance relief



If you find your ball and it is in the bushes and you can't readily play the ball as it lies, then you do have the option of taking an unplayable lie. This gives you 2 club lengths relief from where the ball sits, dropping in any direction so long as it is dropped no closer to the hole, or your other relief option is by going back in line with the ball and the flag as far back as you choose. An unplayable lie also results in a one stroke penalty added to the score.





Mark Sfiligoj the twice crowned leather wedge winner proved he doesn't always cheat. This month he called an unplayable lie on himself after he hit is ball into a part of the golf course that not even the wildlife are willing to go. The question is, was it a smart decision or should he have tried to play the ball as it was. We are running a competition to guess what his score was after driving his ball into the scrub and then taking a penalty? To win a SLP stubby holder you need to email your answer. First in with the right one gets the prize.



Brent Douglas found himself facing an unplayable lie for a left hander, His ball landed on the lip of the bunker on the second hole. When he tried to stand in his normal address position, he was faced with a baseball style swing almost from above his head in an unbalanced stance. There were no guarantees he could even make contact with the ball because the ball was recessed in the rough at the lip of the bunker. So he had the choice of risking having an air-swing and copping a \$2 fine, otherwise the other option was to take a drop and add a penalty to the score or manufacture some sort of miracle shot out of the difficult circumstances. Ever the cheapskate, Brent opted for the free option, he

took up a right-handed stance, turned the golf club over backwards and bunted the ball forwards as if he had been playing his entire golfing career playing as a "Righty". Click on the image above or the video link to see his shot.

Video of Brents right handed shot

By not taking the penalty Brent was able to minimize the damage and he made a bogey 5 on the 2nd hole and went on to finish the front nine in just 39 strokes.

Remember to always capture any photos or take video footage of anything funny or unusual that you see out on the golf course that you think might be worth sharing with the group.

It would have been great if we had caught a video of Mick Harper on the 11th hole. Mick had sprayed his ball from the tee shot and was trying to chip his ball onto the green unsuccessfully. Chris Sfiligoj (The good brother) had chipped in for a Birdie 2 on the 8th hole and he was standing over his chipper on the 11th when he called out. "That's a poor shot Mick, I will show you how to do it." Who would believe you could chip in twice in the same round, but that is exactly what Chris did, he holed his ball for a par with zero putts. To make the scene all the more entertaining, Mick ran up the hill with Wedge and putter in hand to watch the chip go in, but he tripped over his clubs, and fell flat on his face. Mick then proceeded to do "the worm" as if to make out like he was falling with style, he then did a Commando roll and got up laughing at his own performance, although deep down he was a bit embarrassed as his pride had been dented, especially when Chris had proved himself to be a better chipper than the lowest handicapped golfer in the club and to make things even worse, Mick went on to Bogey the hole whereas Chris was able to mark himself down for a lazy par.

With two chipins and 3x one putt greens, Chris was able to negotiate the Dorset course in just 33 putts, there were only a few golfers better than him with the flat stick, namely Tim Emmerson who started his day with a chip in and then he backed it up with a one putt on the 2nd and 3rd holes. Even with a 4 putt on the 15th green, Tim was crowned the best putter on the day, only using the flat stick 28 times over the 18 holes. Were it not for Egg three putting the very last hole and taking it off him, Tim may have ended up being the three putt monkey despite his prowess with the shortest club in his bag.

Ron Parsons finished the day as Tim started his. Over the last three holes, Ronnie had a chip in and 2 one puts, giving him an impressive 2 putts over three holes. Ronnie finished his day as the 2nd ranked putter with only 30 hits on the green and of those only 13 were done from holes ten through eighteen.

The Dorset greens proved difficult for most, especially the pin positions cut for the 13th, 14th, 15th and 16th holes. It seemed the pins were cut on a ridge and there was no way of stopping the ball if you were putting from above the pin. Jake spence was fined \$2 for putting from on the green to off the green.

The usual suspects had their trials and tribulations with the putter. Greg Parsons racked up 10 putts in 3 holes, but still managed to keep his putt tally to his career average of 38 per round. Greg Spence has quickly got in the spirit of the club by contributing generously to the fine jar. Greg had 2x four putts, an airswing and failed to hit his drive passed the ladies tees, so he was more than happy to donate a blue note into the end of year slush fund.

New recruit Simon Galloway didn't quite get the grasp of the three-putt monkey vest. Simon went the entire front nine without even looking like having to wear the jacket, but then once we complimented him in the feat his competence on the greens diminished. Once the yellow vest went over Simons shoulders, he refused to give it up. He three putted 4 greens in a row and we had to explain to him that just because you were the three-putt monkey it didn't mean you had to three putt every green.

Rick Turcinovic had a challenging day, he 3 putted half of the holes that he played. With 9x three-putts you would have expected for him to be statistically the worst ranked player at Dorset, however this didn't prove to be the case. Jaxon Fitzpatrick led the field for the most putts for the day. (48) Jaxon had 12 three-putts and not a single one putt green. He was also ranked as the highest scoring player on Sunday. Other than his

48 putts, Jaxon hit the ball 76 times. This gave him a score of 124, Nett 101. It was a tough day for Jaxon who has been a consistent feature at the top end of the leaderboard this year up until April.

Hopefully Jaxon turns up to complete his Pink Vest obligations at Spring Park. This will prove him a better man than his dad who went AWOL and didn't wear his vest after a poor performance at Warburton. Jaxon and Mark will find themselves playing off for the Beer Wench of Beer Wenches title, at the end of the year golf trip.

Monthly winners eligible for Beer Wench of Beer Wenches playoff in 2022

January (Newell Richards) 107 Nett 89. February (Mark Fitzpatrick) 107 Nett 88. March (Chris Westhead) 113 Nett 85. April (Jaxon Fitzpatrick) 124 Nett (101). May (????TBA????)

This season we are collecting a lot more birdies than the previous club average. In years gone by 4 to 6 birdies in a round was a good return for the collective group and they were primarily governed by Big Mick and Gerard MacIsaac making significant contributions. This year the birdie tally is regularly in double figures and there are new names appearing each month. A noticeable phenomenon is also how some golfers are making multiple birdies inside the same round. It will be interesting to see what happens in the Eclectic stroke competition at the end of the season, we might just see a new club record if the birdies continue and the same guys keep posting Sub par scores. According to the club records, Mick Harper has the best Eclectic score which was 15 under par 57 achieved in 2016.

We keep track of the birdies made each month and they are recorded for posterity on the website, <u>Birdies – Sunday</u>
Leave Pass This month's inductees included:

The Birdie Crew

		The Bir are STEW		
Glenn Douglas	1 st Hole Par 5		Peter Calyvopoulos	10th Hole Par 4
Glenn Douglas	3rd Hole Par 4		Shane Cumming	10 th Hole Par 4
Stuart Cooper	7th Hole Par 4		Mick Harper	13th Hole Par 5
Chris Sfiligoj	8 th Hole Par 3		Stuart Cooper	13th Hole Par 5
Steve Powne	8 th Hole Par 3	BIRDIE	Mick Harper	15 th Hole Par 4
Steve O'Sullivan	10th Hole Par 4			

The NTP 2nd shot was hotly contested and as a result 3 players made birdie on the hole. SOS made his 3 with a tap in, after splashing his ball perfectly out of the bunker. Peter Alphabet and Shane Cumming also birdied the 10th hole after moving the NTP 2nd shot marker to where they had had hit their balls to, during their approach.

Birdies on a par 3 are a rare feat so it was interesting to see both Steve Powne and Chris Sfiligoj making a birdie on the same hole. Steve made his with a standard green in regulation and putt, whereas Chris Sfiligoj was a little less conventional and chipped in from 50 meters back from the green.

Glenn Douglas started his round as if he was playing in the US masters, he birdied the first and the third holes and looked as though he was going to take the course apart. Mick Harper finished as Douggo started with a couple of good birdies on the back 9. He should really of had an eagle on the Par 5, 13th hole, however he missed what can only be described as the easiest possible putt you could have on the challenging green.

There would be no surprises to hear that Stu Coops was unable to hit any of the par 3 greens in regulation, however he did drive pin high on the side of the green on the 7th hole and then again on the par 4 tenth hole, Stu birdied the 7th and missed an easy 6-footer on the 10th otherwise he could have pencilled himself in for a 3 shot reduction on his Eclectic stroke score for 2022.

There were quite impressive shots into the par 3 holes. Once upon a time when the club was in its infancy, the Eagles nest jackpot used to grow rapidly after each month, this was because there would be 2 or 3 greens that all of our members would fail to hit. And those prize balls would be automatically added to the Eagles nest jackpot tally. Nowadays, not only is someone landing the ball on the putting surface, but they are usually leaving the marker within a meter or two of the hole.

Nearest to the pin prizes were won by:

Peter Alphabet 5th Hole 8th Hole **David Page Tom Kellythorn** 9th Hole (Raffle Ticket) 11th Hole Steve O'Sullivan (Raffle Ticket) 17th Hole **Shane Cumming** (Raffle Ticket) 5th Hole NTP 2nd Shot Steve O'Sullivan (Raffle Ticket)

Longest Drive Steve Dawson (Raffle Ticket)

Longest Holed Putt David Page 468cm

Reminder

The ball must be clearly on the CUT surface of the green or fairway to win NTP or longest drive. If it is not on the fairway it doesn't count.

Each player won 1 ball each.

Dorset statistics included, 11x Birdies and 117x pars, 174 bogeys, 128 double bogies or worse including 6 Newell's (Score of 10 or more). As a group we had 999 putts at an average of 35.68 putts each

"SKINS" are distributed to those players good enough to win a hole outright. If more than 1 player got the lowest score on a hole it is Jackpotted until an outright winner occurs.

Just a reminder that for every round you play you are automatically awarded a raffle ticket to go towards the end of year raffle, then extra tickets are issued if you wear the official club shirt'

Plus, the monthly winner has the option of exchanging the number of balls owed to Raffle tickets for the end of year prize draw as can be any nearest to pin or long drive or other ball prizes.

Wow Wee. What a Skins haul Greg Spence took home. It should be said that last year's Skins Champion accrued 13 skins for the entire season and in the space of just 2 pars at the right moment, Greg Spence raided the skins pool of a mind blowing 17 skins in one round.

At least Glenn Douglas was rewarded for his birdie on the first hole, but there are 5 other guys who made a birdie or two and still missed out on claiming any skins for their good holes. On the Par 3 eighth hole Chris & Steve Powne split the bragging rights which carried over the skins to the next hole. SOS holed a birdie on the 10th hole which usually would be good enough to win the skins, but clearly it wasn't the case this month. By the time Mick Harper was lining up his 8-foot eagle putt on the 13th hole he was putting for not only 8 golf balls but 11 raffle tickets in the skins jackpot tally. The pressure was too much for the big fella and he missed the eagle. Mick would have still won the hole with his birdie had Stu Coops not holed a massive snaking putt from off the side of the green. Every hole from the 3rd to the 18th jackpotted because 2 or more players scored the same stableford score. That is until Greg Spence chipped on and sunk his putt on the last hole. With a handicap of 35 Greg's par gave him a nett score on the hole of eagle 2 which returned 4 stableford points and as the score was not equalled by any other players in the field he won all of the 15 skins on offer. If Greg's handicap had of been anything less than 35 on the day then Greg Pasons' par on the same hole would have tied him and the skins would have remained unclaimed.

Skins at **Dorset** were won by:

1	Glenn Douglas
2	Jackpot
3	Greg Spence
4	Jackpot
5	Jackpot
6	Jackpot
7	Jackpot
8	Jackpot
9	Jackpot
10	Jackpot
11	Jackpot
12	Jackpot
13	Jackpot
14	Jackpot
15	Jackpot
16	Jackpot
17	Jackpot
18	Greg Spence

Number of skins won

Greg Spence x17 Glenn Douglas x1



This year we are trialling a new competition. The concept is called the longest holed putt. The first group get to place a marker on the green at the point where the ball was located when the ball was holed. The intention is then to see who manages to sink the longest putt on that hole, as the marker would move further and farther back and around the green as we drop in those 8' and 10' footers for par, bogey, double bogey or even a Newell.

This month the prize was won by David Page who dropped the ball into the middle of the cup from just over 4 & ½ meters away. It was a good long putt, however SOS is still on top of the leader board with his birdie from 588cm away.

Winners of Longest holed Putt Jan (Jaxon Fitzpatrick) 1700cm. (putted from off the green) rule changed since. Feb (Newell Richards) 463cm Mar (Steve O'Sullivan) 588cm

468cm

We look forward to seeing who finishes up the season as the No# 1 ranked player for the longest putt for the year.

Apr (David Page)

Steve Powne is making some in roads, into ticking off every member on the 2021 season players list. Steve was the last person to leave on Sunday and he managed to get a few more names marked on the paid column. Steve still has a lot of drinks to go and we are wondering whether he is managing his flock correctly, because he is checking off the regular players rather than hitting up the occasional golfers who only turn up a few times a year. If Steve was wanting to get maximum value out of his Blue Jacket he should be jumping on top of the carpark ghosts and holding back on the regulars until they are the last ones standing beside him.

Player Name	Rounds 2021	Player Name	Rounds 2021	Player Name	Rounds 2021
Adam Cooper	5	Gerard MacIsaac	4	Ron Parsons	7
Andrew Clarke	5	Glenn Douglas	3	Shane Cumming	8
Anthony Emmerson	5	Greg Breasley	3	Shane Lambert	1
Barry Hemsley 🥌	Paid	Greg Parsons	hied	Steve Dawson	7
Ben Nichol	>	Jamie Brunton	Paid	Steve Osullivan	8
Brendan MacIsaac	1	Jaxon Fitzpatrick	4	Steve Powne	8
Brent Douglas	8	John Mea	3	Stuart Cooper	9
Cam Douglas	7	Mal Griffiths	2	Thomas Cooper	9
Cameron Ross	6	Mark Fitzpatrick	8	Tim Emmersor	
Carl Schwarz	2	Mark Sfiligoj	Paid	Todd Neilson	Paid
Casey Morrison	3	Mick Harper		Tom Thorn	9
Chris Sfiligoj	6	Newell Richards	Paid	Tony Grasso	3
Chris Westhead	5	Peter Calyvopoulos		Tony MacIsaac	5
Cliff Rowe	3	Phil Plane	8	Warren Perrett	1
Colin Ewart	8	Rick Turcinovic	6	Wayne James	9
Daid		Robert Underwood	1		



For those who have forgotten about the powers bestowed on the Blue Jacket here is a reminder of how it works.

As the Champion of Champions Steve will be able to ask any Sunday Leave Pass member to buy him a drink, it is limited to only receiving one drink per member (beer or soft) over the entire year and it can only be done so if he is wearing the Champion of Champion jacket at the time. This of course does not include new members who did not play at least one or more rounds in season 2021, but not exclusive to those who attended the golf trip. So, if he manages himself correctly, he should be looking at up to 42 free beers or soft drinks over the next 12 months. Now, that is a prize worth aspiring for.

The other condition is that Steve must be the one who consumes the drink, he cannot use his power to buy beverages for anyone else. There is also a catch where, if Steve asks someone who has previously shouted him a drink, then he must immediately buy them a drink instead.

Steve can also kick in the balance of \$2 per shout to upgrade his beer to bourbons if he prefers to.

Remember that Steve must be wearing the jacket, He must continue to wear the jacket while he is drinking. If it is too hot to wear the Champion of Champions jacket that is OK, just choose not to wear it and then you are not eligible for a free drink. All purchased drinks are to be opened so they cannot be taken home for future consumption or to give to dinner guests or visitors. A traveller for the drive home is OK so long as it is opened, and Steve is the one who drinks it.

Remember: In order, to qualify as the Champion of Champions a member just needs to win a monthly title. All of the winners from the monthly championships who are attending the golf trip will then play off for the title based on total accumulated stableford points from 9x Randomly selected holes. The Winner is the person with the most points over those 9 nominated holes, and in the event of a tie then a Countback to determine the winner applies.

NOTE: The Winner of the December title is also eligible to win the competition however they only get to count their scores by using only 8 Randomly selected holes.

Monthly winners eligible for Champion of Champions playoff in 2022

January (David Burns) 92 Nett 66. February (Steve Powne) 86 Nett 64, March (Tom Kellythorn) 88 Nett 69. April (Greg Parsons) 94 Nett 69, May (????????)

Congratulations to Greg Parsons who has booked himself a ticket at the big dance on the golf trip. Greg may just get to enjoy the fruits of his 69 and be the first person to win the Champion of Champions title twice. Greg was one stroke clear of Steve Dawson who finished strongly, shooting 40 on the back nine including a massive drive on the longest drive competition. Steve was in the first group and his marker remained unbeaten by the following 6 groups of players. Tom Kellythorn and SOS made notable performances and are starting to stamp their authority on the competition. SOS has a significant buffer at the top of the points championship leaderboard, so the handicapper is doing all within their powers to slow down his momentum.

Results for Dorset were as follows:

Ranking	1	2	3	4	5	6	7	8	9
Player	Greg	Steve	Tom	Steve	Mark	David	Mick	Jake	
-	Parsons	Dawson	Kellythorn	O'Sullivan	Fitzpatrick	Page	Harper	Schmidt	Ben Nichol
Score	94	85	86	77	86	80	76	100	90
Handicap	25	15	15	5	14	Callaway 8	3	Callaway 26	16
Nett Score	69	70	71	72	72	72	73	74	74
Points	15	14	13	12	11	<mark>10</mark>	9	8	<mark>7</mark>

Ranking	10	11	12	13	14	15	16	17	18
Player	Wayne James	Chris Sfiligoj	Jamie Brunton	Simon Galloway	Anthony Emmerson	Greg Spence	Anthony Emmerson	Peter Calyvopoulos	Ron Parsons
Score	84	94	95	107	87	112	92	89	96
Handicap	9	19	20	Callaway 31	11	Callaway 35	15	12	18
Nett Score	75	75	75	76	76	77	77	77	78
Points	<mark>6</mark>	<mark>5</mark>	4	3	2	1	1	1	1

19	20	21	22	23	24	25	26	27	28
Stuart Cooper	Brent Douglas	Colin Ewart	Shane Cumming	Glenn Douglas	Steve Powne	Mark Sfiligoj	Phil Plane	Rick Turcinovic	Jaxon Fitzpatrick
87	89	105	86	92	96	96	107	119	124
9	11	25	6	12	15	13	21	25	23
78	78	80	80	80	81	81	86	94	101
1	1	1	1	1	1	1	1	1	<mark>1</mark>

For those players not familiar with the scoring process, listed below is the format we use in Sunday Leave Pass competitions.

Once all of the players are ranked then the Seasons Championship points are allocated according to the position in the field.

The player in 1st place gets 15 points, 2nd place 14 points, 3rd place 13 points, etc. etc. Any player who completes the round however finishes ranked outside the top 14 and is placed between 15th spot to BeerWench then they are all allocated 1 championship point for attending.

For the benefit of the newcomers or the uneducated we thought it would be a good opportunity to go through the player rankings and point scoring system again.

Sunday Leave Pass competitions are run using Stroke so you need to count every shot that you play and you need to finish every hole. Each player's Nett total score is then calculated by deducting the players handicap from the Gross score. If a player doesn't have an official Sunday Leave Pass handicap, then a temporary played to handicap is allocated on the day using the Callaway handicapping system.

Once the players Nett score is calculated they are ranked from lowest score (Monthly title winner) to highest score. (BeerWench) Where more than one player has the same Nett Score then the place allocations are decided based on a countback system.

The player with the most points at the end of the year is crowned the Points champion irrespective of how many rounds a person has played. If one person plays 13 rounds for the year and the person in 2^{nd} place has only played 10 rounds but is close to the same score then that is bad luck to the person in 2^{nd} place. All players are invited to play the entire fixture. We reward participation rather than perfection and performance so if you play more often you will end up with more points.

Place Standings for 2022:

Name	Total	Played	Rank	Name	Total	Played	Rank
Steve Osullivan	45	4	1	Chris Sfiligoj	8	4	24
Tom Kellythorn	29	3	2	Greg Spence	7	2	27
Mick Harper	27	3	3	Tom Harold	6	1	28
Steve Dawson	26	4	4	Thomas Cooper	6	2	28
Glenn Douglas	25	3	5	Jamie Brunton	6	3	28
Shane Cumming	24	4	6	Brent Douglas	6	3	28
Wayne James	22	4	6	Peter Harold	5	1	32
Gerard MacIsaac	22	2	8	Newell Richards	5	3	32
Barry Hemsley	21	3	9	Grant Kelly	4	1	34
David Burns	18	2	9	Tim Emmerson	4	2	34
Steve Powne	18	4	9	Ron Parsons	4	4	34
Greg Parsons	17	3	12	Duan Robinson	3	2	37
Anthony Emmerson	16	3	12	Cam Douglas	3	2	37
Leigh MacIsaac	14	1	14	Mark Sfiligoj	3	3	37
Andrew Clarke	14	3	14	Jake Schmidt	3	3	37
Chris Westhead	13	3	16	Peter Calyvopoulos	2	2	41
Mark Fitzpatrick	13	3	16	Colin Ewart	2	2	41
Jaxon Fitzpatrick	13	3	16	Shaun Klep	1	1	43
Rick Turcinovic	12	3	19				
Phil Plane	10	4	20	YET TO PLAY			
Todd Neilson	9	3	21	Rob Underwood	0	0	44
Stuart Cooper	9	4	21	Tony MacIsaac	0	0	44
Ben Nichol	9	3	21	Cameron Ross	0	0	44
Simon Galloway	8	2	24	Warren Perrett	0	0	44
Dale Robinson	8	1	24	Jason (HOG) 0		0	44
				Karl Schulz	0	0	44

Steve O'Sullivan has been very consistent in 2022, he is averaging 11 points per round and with his Centenary Park points he has boosted himself to the very top of the points leaderboard. Glenn Douglas has risen from the dead and has come from nowhere to be 2nd ranked player despite missing a round. Barry Hemsley is living proof that quality clubs lead to game improvement. After taking home the major prize on the golf trip Barry's golf has come ahead with leaps and bounds. Barry is sitting in 5th position in the points championship, with only the blue-chip premium players ahead of him.

Golf Balls are owed to the following people:

Greg Parsons \$25 House of golf voucher winner at Dorset

Tim Emmerson x1 NTP 3rd Hole Gardiners Run Ben Nichol x1 NTP 7th Hole Gardiners Run

Jaxon Fitzpatrick x1 NTP 2nd shot Warburton

For the newcomers, we have included a brief description of how the countback system works.

When more than one player has the same Nett Score (such as in the example below from Warburton then the place allocations are decided based on a countback system.

The count back system is formulated as the following. *Total number of stableford points scored on the back nine holes.

*In the event that both players have the same stableford score on the back nine it then reverts to the number of stableford points scored on the eighteenth hole. If this is the same then it goes to the 17th hole, sixteenth hole, fifteenth hole until a player has a better hole and therefore has a higher stableford score than the other.

The table blow shows examples of the countback system as they occurred at Warburton.

Rick Turcinovic 105	Mick Harper 79	In this instance both Rick and Mick had Nett 71 after their handicap was deducted from the Gross Scores. So, we go back to a countback.	Shane Cumming	Chris Westhead
33	7	In this example Rick wins because he had 17 points on the back nine compared to Mick who could only conjure up a disappointing 15 stableford points on the back nine and was therefore relegated down a place.	81	103
33		conjure up a disappointing 13 statistici de points on the back nine and was incretore relegated down a place.		32
	72	If in the event that the countback, then identifies that both players have had the same stableford points score	71	71
+1	+3	on the back nine then we go back to the individual holes starting from the 18 th hole and compare results until	+1	+2
+2	+2	a player had a standout result. In the example shown on the right both Cider and Westy finished their rounds	+1	+3
+2	+1	equal with Nett 72. Then on the back nine holes each also had 17 Stableford points. On the 18 th both guys also equalled with a 3-pointer hole so the scores on the 17 th holes are then taken into consideration. On the	+1	+3 +1
+1	+3	17th hole Cider scored a bogie for 2 stableford points whereas Westy struggled on the difficult dog leg hole.	' '	
+0	+3	Westy finished with a triple bogie which once his handicap was deducted was only good for 1 stableford	+3	+3
+3	+3	point. Consequently, Shane wins the countback and Westy is relegated back to a lower place ranking	+1	+0
+1	+2	although he still beat another 4 guys on the same Nett score. If both scores are equal then we go back to the	+3	+3
+2	+1	17 th hole, then the 16 th , etc etc.	+2	+1
		PLEASE NOTE THAT THE COUNT BACK IS ON HOLES 10-18 irrespective of whether it is a two-tee	+2	+1
+3	+3	start, a normal hit off from the first hole or as in the case of Warburton we hit off both the 1st and 10 th holes.	+3	+3
<mark>+17</mark>	+15	It is always the 10 th to 18 th holes and if one person starts on the 10 th hole and the other hits off the first hole then it still remains exactly the same formula.	+17	+17

In order to win the Season Championship trophy, you need to play regularly and consistently to about your handicap or better, and it is the handicapper's responsibility to make sure that this doesn't happen. After every round, the scores are assessed and then the handicaps are adjusted according to your performance. As was the case last year we have adjusted the handicap formula to take into consideration the difficulty of each golf course, using the course slope index.

What we have done is simply aligned the Sunday Leave Pass handicapping process with the one used by golf link and by all golf clubs around the globe using the world handicapping system. Although your SLP handicap is unofficial and therefore it cannot be used to formally enter organized golf competitions and tournaments, it still should be an accurate reflection of your golfing prowess and a measure of what your GA (golf Australia) handicap would be if you subscribed the \$150 per year to get an official handicap.

Your playing handicap will fluctuate around your documented handicap index. When you play an easy course such as Ringwood or Dorset then you will actually play off a lower handicap than you normally would. On the other days when we invite you to play a harder course such as Eagle Ridge, Devils Bend, Werribee Park or Cape Schanck we will add a few extra shots to your arsenal just to give you more hope of avoiding total anxiety and depression. As you will see from the chart listed below, the handicapper got busy to work this month all of the impressive scores at Dorset resulted in a handicap reduction and a large proportion of the field have been gifted extra shots after failing to produce the goods on what can only be described as an easy scoring course.

The handicapper is getting stuck into the low markers, Mick Harper is down to a handicap of 6.7. He played off 3 this month and still featured in the points. Steve O'Sullivan has worked his handicap down to his lowest mark. SOS lost 0.4 shots this month and will be taking on Spring Park a course he has torn apart in the past with a handicap index of 8.4 strokes. Greg Parson Victoria came with a price, he lost 0.8 strokes off his handicap and his claim to fame as being the highest handicapper in the club has been lost because while he came in to 29.4, Colin and Rick went out the other way and past him in the process. Rick's handicap went out 0.9 strokes and Colin was gifted a full half shot.

Unrelenting whining from the supercoach has broken the handicapper's will and determination and as a result Mark has finally seen his handicap index go out from 17.2 to 18.0. Despite raising the monthly trophy regularly over the last few months Steve Powne has still managed to con the handicapper into sending his handicap out. The promise of free alcohol must have struck the right chord, because Steve's handicap went out half a stroke. Dawso's handicap has been reduced this month but we are yet to know if this will be enough to tame him especially when he takes on Spring Park.

HANDICAPS

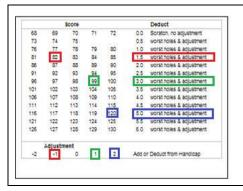
The changes to player's handicaps are as follows:

BOLD RED NUMBERS- refer to players whose handicap has gone out BOLD GREEN NUMBERS- refer to players whose handicap has come in BOLD BLACK NUMBERS- refer to players whose handicap has remained unchanged NON BOLD NUMBERS- refer to players who didn't play this month, so handicap has not changed

-	New	Was		New	Was
Player:	Handicap		Player:	Handicap	
Adam Cooper	17.8	17.8	Mark Fitzpatrick	17.0	17.6
Andrew Clarke	14.7	14.7	Mark Sfiligoj	18.0	17.2
Anthony Emmerson	14.7	14.7	Mick Harper	6.7	6.8
Barry Hemsley	26.7	26.7	Newell Richards	17.9	17.9
Ben Nichol	19.7	19.8	Peter Calyvopoulos	16.4	15.9
Brent Douglas	15.4	15.4	Phil Plane	25.7	25.7
Cam Douglas	23.2	23.2	Rick Turcinovic	31.0	30.1
Cam Ross	26.5	26.5	Ron Parsons	22.2	22.2
Chris Sfiligoj	23.4	23.8	Shane Cummings	10.1	10.1
Chris Westhead	29.0	29.0	Shane Lambert	2 games R'qd	2 games R'qd
Colin Ewart	29.9	29.4	Shaun Klepp	19.8	19.8
Dale Robinson	16.9	16.9	Simon Galloway	Callaway 35	1 Games R'qd
David Burns	24.4	24.4	Steve Dawson	18.2	18.8
Duan Robinson	1 Games R'qd	1 Games R'qd	Steve O'Sullivan	8.4	8.8
Gerard MacIsaac	8.7	8.7	Steve Powne	19.8	19.3
Glenn Douglas	16.6	16.4	Stuart Cooper	13.3	12.5
Greg Parsons	29.4	30.2	Thomas Cooper	24.5	24.5
Greg Spence	Callaway 31	1 Games R'qd	Tim Emmerson	20.6	19.6
Jake Schmidt	Callaway 26	1 Games R'qd	Todd Neilsen	18.3	18.3
Jamie Brunton	24.1	24.2	Tom Kellythorn	19.3	19.3
Jaxon Fitzpatrick	28.7	28.1	Tony MacIsaac	28.8	28.8
Karl Schulze	17.8	17.8	Warren Perrett	24.1	24.1
Leigh MacIsaac	15.2	15.2	Wayne James	12.8	12.3

Jake Schmidt, Simon Galloway, Greg Spence and Duan Robinson all have one round left using the callaway handicapping system and then they will be switched across to an official Sunday Leave Pass handicap for two rounds using the original AGU handicapping system before they will be given their formal handicap Index using the Slope handicap system once they have completed 5 full rounds with the social club.

As a new member of the Social Club the Callaway Handicapping system is used to give the player a daily played to handicap for the first couple of rounds. Once they have played 3 rounds, they are given a temporary club handicap using the original AGU handicapping system. After 5 rounds they are then switched across to the current slope handicapping system.



This system is used for determining fair allowances for social golf events that attract novices or occasional golfers. A player's Callaway handicap is determined after each round by deducting from his/her 18-hole gross score the scores of the worst individual holes during the first 16 holes of the round.

In the computation of handicaps under this system:

- -No hole may be scored at more than twice its par,
- half strokes count as a whole.
- the 17th and 18th holes are never deducted,

For example, if a player scores 99 on the day their handicap would be calculated as the sum total of their (3 worst holes) +1

If a player scores 82 on the day their handicap would be calculated as the sum total of their (worst + ½ the 2nd worst hole) -1

If a player scores 120 on the day their handicap would be calculated as the sum total of their (five worst holes) +2

After 3 rounds they will be allocated a temporary handicap using the old AGU handicapping formula and then after 5 rounds they are elevated onto the official Slope handicapping system which was use thereafter for all club competitions.

Sometimes the Callaway handicapping system has proved itself to be very favorable to new members. Whenever we take on a golf course like Devils Bend or Eynesbury and the field struggle to play to their handicaps the Callaway golfers end up featuring at the top of the points distribution. Whereas a round on a low scoring course like Centenary Park or Dorset can be difficult for a Callaway handicapped member to pick up too many points.

As you can see in the comparison below, a new members handicap will adjust according to their performance on the day. Last month Duan hit 107 off the stick and the Sum total of his worst 4 holes when adjusted gave him a handicap of 29. At Centenary Park Duan was much more consistent and his score of 98 mean has handicap was calculated taking into consideration his 3 worst holes. Those scores were a Newell and two 6's giving him a Callaway handicap of just 22.

Duan F	Robinso	on	Wa	ırbı	ırton			Hole	_ Par	Score	Duan Ro	hinson	C	ente	enar	v Park	-2	17
101	3.50	8	J					1	5	10	92	2.50	10	6	3	,	-1	18
102	3.50	8	8	7	4	-1	26	2	3	6	93	2.50	10	6	3		0	19
103	3.50	8	8	7	4	0	27	3	4	6	94	2.50	10	6	3		1	20
104	3.50	8	8	7	4	1	28	4	3	6	95	2.50	10	6	3		2	21
105	3.50	8	8	7	4	2	29	5	4	5	96	3.00	10	6	6		-2	20
106	4.00	8	8	7	7	-2	28	6	4	6	97	3.00	10	6	6		-1	21
107	4.00	8	8	7	7	-1	29	7	4	5	98	3.00	10	6	6		0	22
108	4.00	8	8	7	7	0	30	8	3	4	99	3.00	10	6	6		1	23
109	4.00	8	8	7	7	1	31	9	5	6	100	3.00	10	6	6		2	24
110	4.00	8	8	7	7	2	32	10	4	4	101	3.50	10	6		3	-2	23
1								11	4	6		0.00		•	ŭ		-	20
								12	5	6								
								13	3	4								
								14	4	4								
								15	5	6								
								16	4	5								
								17	4	6								
								18	_ 3	3								
									Gross	98								
									*Handicap	22.0								
									Net Score	76	L							

For those people interested in the mechanics of the handicapping system it can be best explained as the following.

How to calculate a GA Handicap

To calculate a player's GA Handicap:

- you must firstly identify the player's most recent 20 scores,
- you then determine the 'Played To' value for each of these scores,
- you average the best 8 'Played To' values,

Number of Scores in Player's Handicap Record

- and finally you multiply this average by 0.93. The resultant figure (to one decimal place) is the player's GA Handicap.
- * If a player's handicap record contains a lesser number than 20 scores, the number of scores used to calculate the player's handicap is as listed in the table below.
- * There is no requirement for a player's most recent 20 scores to have been returned within a specific timeframe. For example, the most recent 20 scores may span a period of three years or they may span a period of three months.
- * Once a player's handicap record contains 20 scores, the next score they return will result in the oldest of the existing 20 scores being removed (to be replaced by the new score).

Full Technical Procedure for Calculating a GA Handicap STEP 1 – Use the table below to determine the number of scores to be included in the GA Handicap calculation:

Scores to be Used in the Calculation

p			
5 to 6	Best/Lowest 1		
7 or 8	Best/Lowest 2		
9 or 10	Best/Lowest 3		
11 or 12	Best/Lowest 4		
13 or 14	Best/Lowest 5		
15 or 16	Best/Lowest 6		
17 or 18	Best/Lowest 7		
19 or 20	Best/Lowest 8		
Note: When the handican record contains more than 20 scores the GA I	Handican calculation uses the best 8 of the player's most recent 20 scores		

GOLF TRIP 2022 Shepparton Golf Club

Please Note: We have booked the golf trip this year and we will be going back to Barham Golf course this year. The date of the golf trip will be Friday 9th December to Sunday 11th December 2022. The Cost is approximately \$350.00. We have booked for 36 players so please book it into your calendar and let me know if you are a definite attendee ASAP.

YES I want to take part in the golf trip this year

No I will not be going on golf trip

Please note: There are limited beds available for the golf trip in 2022 and the first 33 spots have already been taken. Once the allocations have been filled then there is no guarantee that I can accommodate you. Bookings are based on first in, first served, to reserve your spot you need to click on the link below or send an email confirm your expression of interest. Don't expect that just because you are a regular, we will save you a seat at the bar. If you don't reply, then you could and will miss out. If you are not on the golf trip, then you will not be eligible to win a prize in the raffle.

Please Note: We will be calling for deposits by February, March but the sooner we get expression of interest the better. Golf Trip bookings are on a first in first served basis. We cannot create extra beds so if you want to go book your seat at the bar as early as possible. 33 have already been claimed so there are only 4 spots left.

YES I want to take part in the golf trip this year

No I will not be going on golf trip

There is a confirmation status list at the end of this sheet which will show who has confirmed their attendance and who hasn't. If you are still marked as UNKNOWN you have not replied and are at risk of missing out,

Remaining games on 2022 Fixture

Golf Course & How to get there Directions	Date	Melways Ref	Website links	
Spring Park	15th May 8-30am	88 H 7	www.springparkgolf.com.au	
Eagle Ridge	29th May 7-30am		www.eagleridge.com.au	
<u>Bayviews</u>	26th June 8-00am		www.bayviewsgolf.com.au	
<u>Devil Bend</u>	24th July 8-00am		www.devilbendgolf.com.au	
Werribee Park	28th August 9-00am	259 B 4	www.werribeepark.com.au	
Ringwood	18th September 9-00am	63 F 2	www.ringwoodgolfclub.com.au	
Churchill Park	23rd October 812am	82 C12	www.churchillparkgolf.com.au	
Cape Schanck	20th November 8-00am	63 C 5	www.racv.com.au	
Shepparton Golf Club	9th – 11th December		www.sheppartongolf.net.au	

A word from our sponsors

The House of Golf.

Ringwood

Special thanks to our new golf specialty store The House of Golf who joined as a Sunday Leave Pass Social club sponsor at the end of 2018. We look forward to a good working relationship with them. As part of the 2022 fixture, we hope to be running a couple of social nights at the The House of Golf in Ringwood using the virtual golf simulators. The House of Golf generously donated some great prizes for the golf trip and raffle, so please check out their website link from the SLP website and consider them for any golf purchases you make.



Special Thanks to Dale Robinson who is the longest serving sponsor for the Sunday Leave Pass Social Club. Dale runs a printing business and is offering a high-quality printing service. He will gladly do a good deal for any Sunday Leave Pass members wanting to order business cards, fliers, or any other printed material. To find out more information about what he can do for you he can be contacted on 0438147788.



Remember that any printing job ordered through *DNR print* via the social club, Dale will donate 5% of the proceeds directly back to social club which offers us the opportunity to provide better prizes for everyone and it is good to keep your business opportunities within the network if it is possible. Wood Tech, my previous company Hudson Bond and even the Super-coach (believe it or not) have used Dale's business and everyone that had done so speaks very highly of the service and work that he produces.





* Hole in one sponsorship available: This year we are seeking a new sponsor for the hole in one prize, after 10 years of free advertising Evergreen winery tours have relinquished their commitment to the cause without ever having to give away the prize. Anyone who has a sponsorship offer please let us know and we will give you naming rights and use your branding with all SLP hole in marketing materials.

The odds of a social golfer scoring a hole in one is actually 12000 to 1 and since it took us more than 16 years and had over 20000 attempts before someone in the club was able to make a hole in one on a par 3 holes the chances of someone making another Ace seems to be near on impossible.

(In 1999, *Golf Digest* reported, "One insurance company puts a PGA Tour pro's chances at 1 in 3,756 and an amateurs at 1 in 12,750.") The *Golf Digest* study even breaking the odds down by quality of play:

• Professional Tour player making an ace: 3,000 to 1

Low handicapper making an ace: 5,000 to 1

Average player making an ace: 12,000 to 1

GOLF TRIP CONFIRMATION STATUS Shepparton 9th-11th December Cost is \$350

Player	Status	Paid	Player	Status	Paid
Adam Cooper	Unknown		Mal Griffiths	Unknown	
Andrew Clarke	Confirmed		Mark Fitzpatrick	Confirmed	Paid \$200
Anthony Emmerson	Unknown		Mark Sfiligoj	Confirmed	
Barry Hemsley	Confirmed	Paid \$150	Mike Harper	Confirmed	
Ben Nichol	Unknown		Newell Richards	Confirmed	Paid \$50
Brent Douglas	Confirmed		Peter Calyvopoulos	Confirmed	
Cam Douglas	Confirmed		Phil Plane	Confirmed	
Cameron Ross	Confirmed	Paid \$150	Rick Turcinovic	Confirmed	
Chris Sfiligoj	Confirmed	Paid \$90	Rob Underwood	Confirmed	Paid \$255
Chris Westhead	Confirmed		Ron Parsons	Confirmed	Paid \$350
Colin Ewart	Confirmed	Paid \$150	Shane Cumming	Confirmed	Paid \$65
Dale Robinson	Unknown		Shaun Klep	Unknown	
David Burns	Confirmed		Simon Galloway	Confirmed	Paid \$100
Duan Robinson	Unknown		Steve Dawson	Confirmed	Paid \$150
Gerard MacIsaac	Confirmed	Paid \$50	Steve O'Sullivan	Confirmed	Paid \$50
Glenn Douglas	Confirmed	Paid \$150	Steve Powne	Confirmed	Paid \$50
Greg Parsons	Confirmed		Stuart Cooper	Confirmed	Paid \$50
Greg Spence	Confirmed		Thomas Cooper	Confirmed	
Jamie Brunton	Confirmed	Paid \$50	Tim Emmerson	Unknown	
Jake Schmidt	Unknown		Todd Neilson	Confirmed	Paid \$25
Jason Daly (HOG)	Unknown		Tom Kellythorn	Confirmed	
Jaxon Fitzpatrick	Confirmed	Paid \$200	Tony Macisaac	Unknown	
Karl Schulz	Unknown		Warren Perrett	Unknown	
			Wayne James	Confirmed	Paid \$50